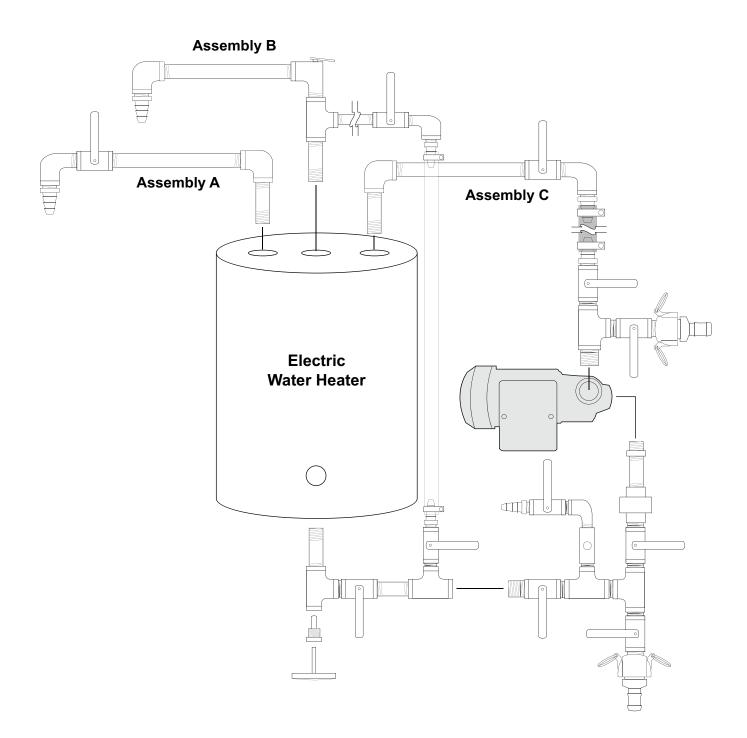
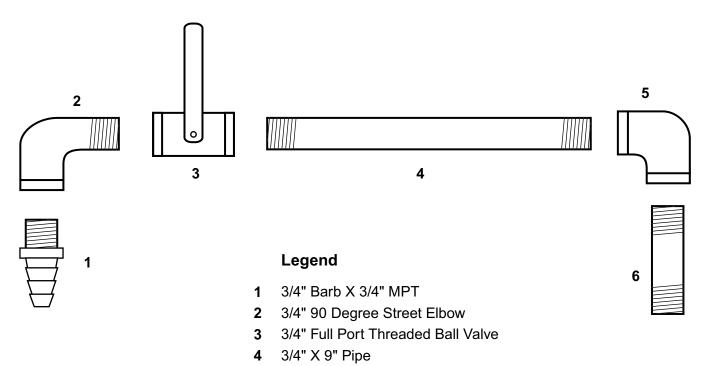
PROCESSOR ASSEMBLY

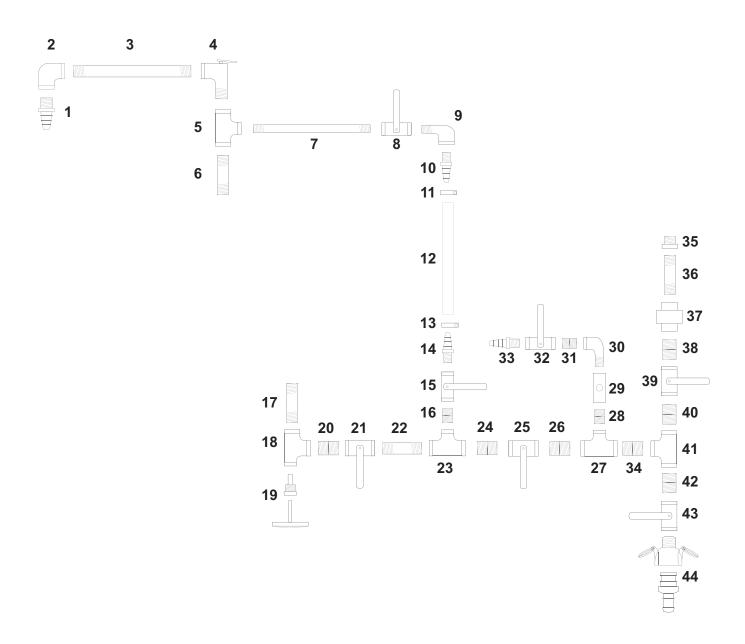


THE RIVERSTONES[™] PROCESSOR PROCESSOR ASSEMBLY "A" & PARTS LIST



- 5 3/4" 90 Degree Elbow
- 6 3/4" X 3" Pipe

PROCESSOR ASSEMBLY "B"



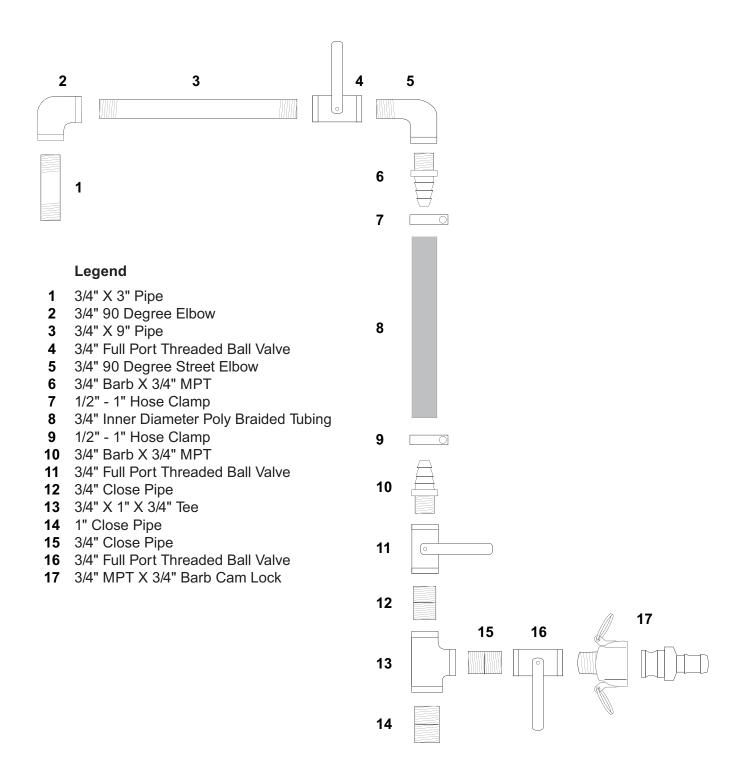
PROCESSOR ASSEMBLY "B" PARTS LIST

1 3/4" Barb X 3/4" MPT

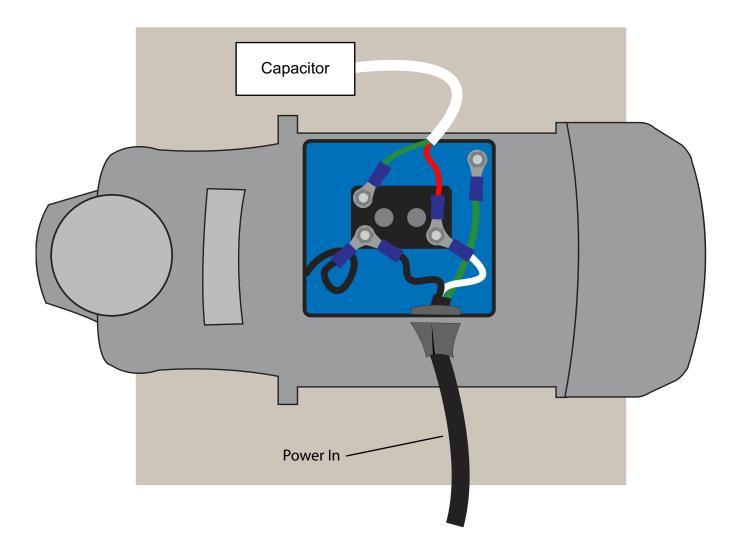
- 2 3/4" 90 Degree Elbow
- 3 3/4" X 12" Pipe
- 4 3/4" 30 PSI Pressure Relief Valve
- 5 3/4" X 3/4" X 1/2" Tee
- 6 3/4" X 3"
- 7 1/2" X 9" Pipe
- 8 1/2" Full Port Threaded Ball Valve
- **9** 1/2" 90 Degree Street Elbow
- 10 1/2" Barb X 1/2" MPT
- 11 1/2" 1" Hose Clamp
- 12 1/2" Thick Wall Poly Tubing
- **13** 1/2" 1" Hose Clamp
- 14 1/2" Barb X 1/2" MPT
- 15 1/2" Full Port Threaded Ball Valve
- 16 1/2" Close Pipe
- **17** 3/4" X 3" Pipe
- **18** 3/4" X 1/2" X 3/4" Tee
- **19** 1/2" MPT Dial Type Thermometer
- 20 3/4" Close Pipe
- 21 3/4" Full Port Threaded Ball Valve
- 22 3/4" X 3" Pipe

- 23 3/4" X 3/4" X 1/2" Tee
- 24 3/4" Close Pipe
- 25 3/4" Full Port Threaded Ball Valve
- 26 3/4" Close Pipe
- 27 3/4" X 3/4" X 1/2" Tee
- **28** 1/2" Close Pipe
- 29 1/2" Swing Check Valve
- **30** 1/2" 90 Degree Street Elbow
- 31 1/2" Close Pipe
- 32 1/2" Full Port Threaded Ball Valve
- 33 1/2" Barb X 1/2" MPT
- 34 3/4" Close Pipe
- **35** 1" X 3/4" Bushing
- **36** 3/4" X 3" Pipe
- 37 3/4" Threaded Union
- **38** 3/4" Close Pipe
- **39** 3/4" Full Port Threaded Ball Valve
- 40 3/4" Close Pipe
- **41** 3/4" X 3/4" X 3/4" Tee
- **42** 3/4" Close Pipe
- 43 3/4" Full Port Threaded Ball Valve
- **44** 3/4" MPT X 3/4" Barb Cam Lock

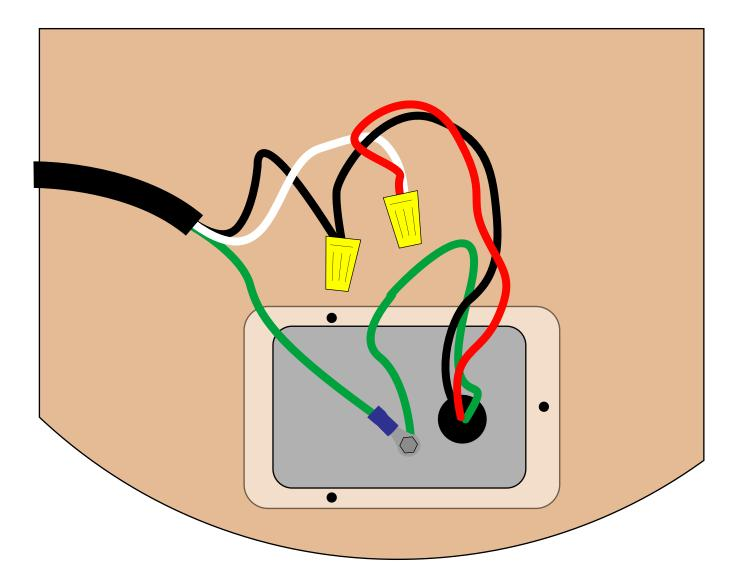
THE RIVERSTONES[™] PROCESSOR PROCESSOR ASSEMBLY "C" & PARTS LIST

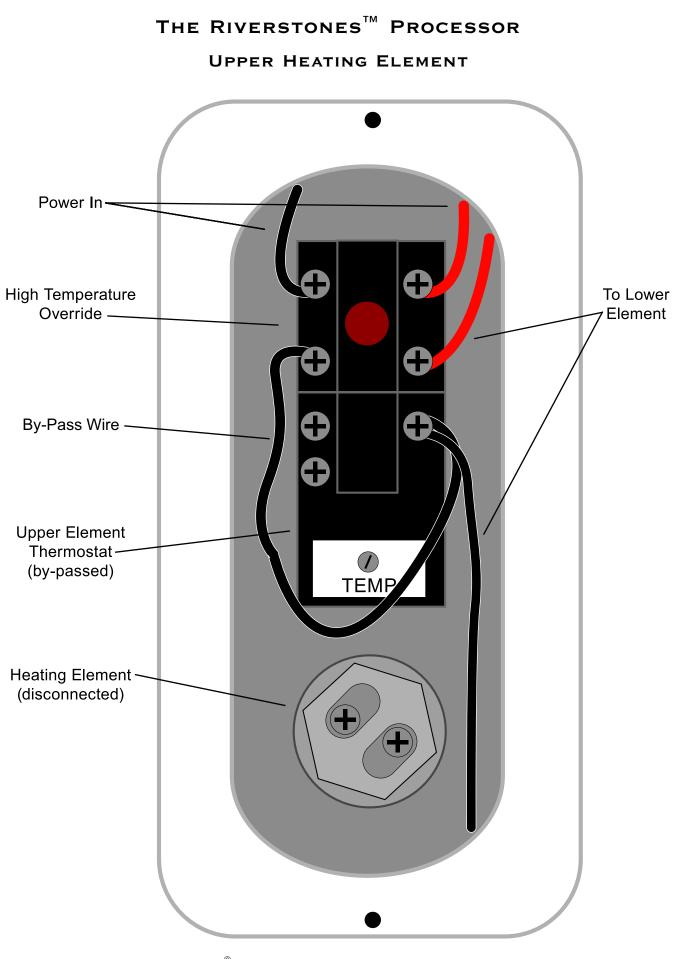


PROCESSOR PUMP WIRING

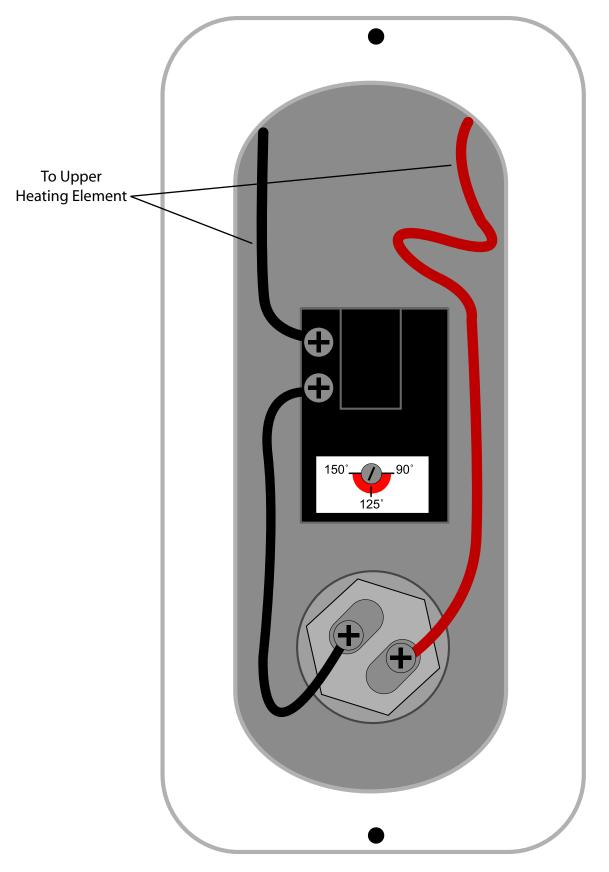


THE RIVERSTONES[™] PROCESSOR WATER HEATER POWER CONNECTION





LOWER HEATING ELEMENT



METHOXIDE TANK ASSEMBLY

